MES' PILLAI COLLEGE OF EDUCATION AND RESEARCH, NEW PANVEL (W) MAPPING OF ACADEMIC ACTIVITIES OF THE INSTITUTION Program **B.Ed SEMESTER-1 (July - December)** 13 14 0 3 15 Weeks 5 6 ADMISSION/ COUNSELLING PROGRAM /SEMESTER 0 ORIENTATION THEORY COMMUNITY WORK CO-CURRICULAR ACTIVITIES VALUE ADDED COURSE MENTOR-MENTEE ESSAY/CLASS ESSAYS/ PROJECTS/ ASSIGNMENTS TESTS/ASSIGNMENTS /PROJECT WORK

WORK SHOP/ SEMINAR /EXPERT TALK (CLUBS & CELLS)

SELF-STUDY

TERM END EXAM

Dr. (Ms.) Sally Enos PRINCIPAL MAHATMA EDUCATION SOCIETY'S Pillai College of Education & Research Dr Pillai Teacher Training & Research Centre Plot No 1, Sector-8, Khanda Colony, New Panvel-410 206.

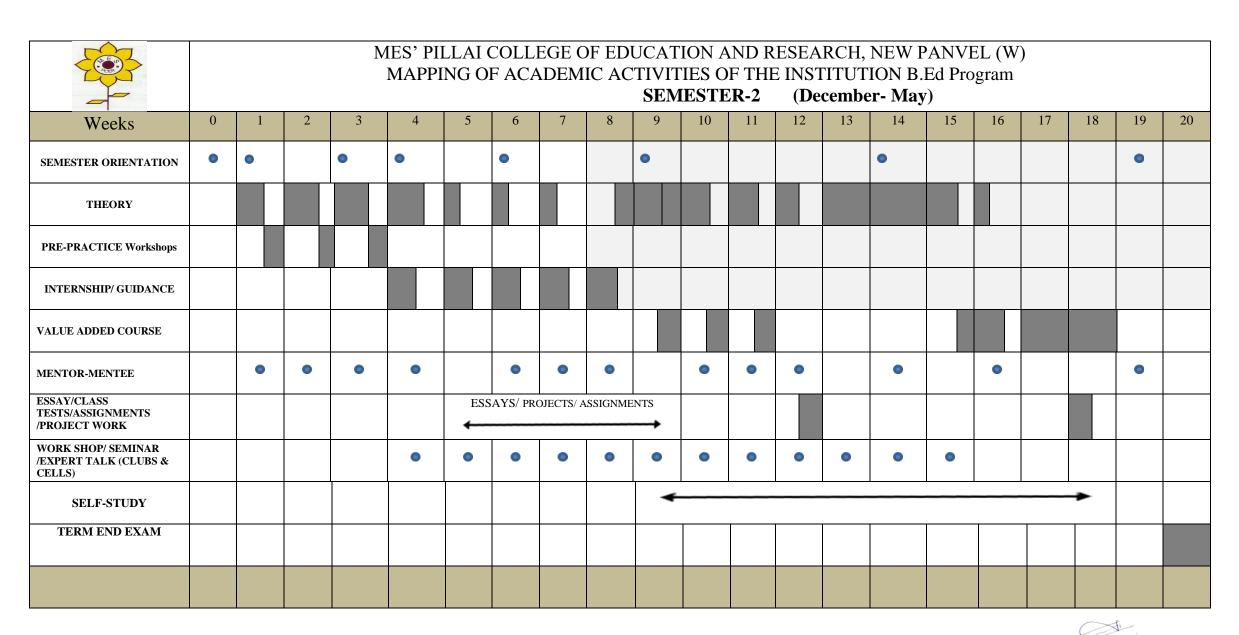
17

16

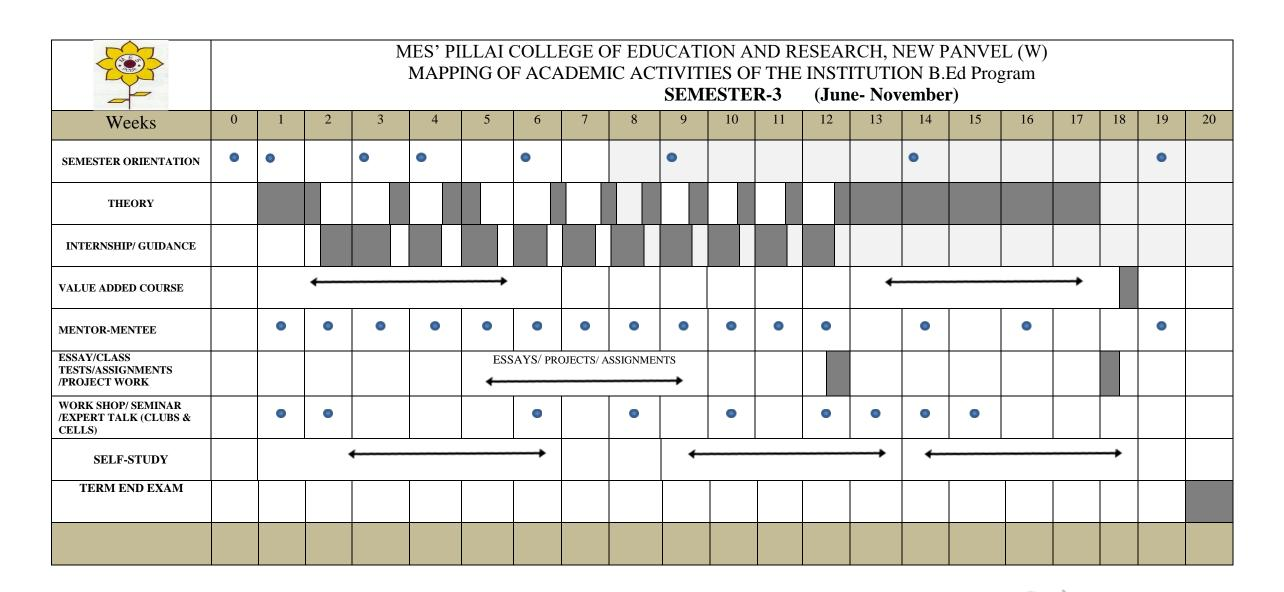
18

19

20



Mahatma Education & Research
Drillai Teacher Training & Research
Plot No 1, Sectors, Khanda Colony,
New Panvel-410 206.



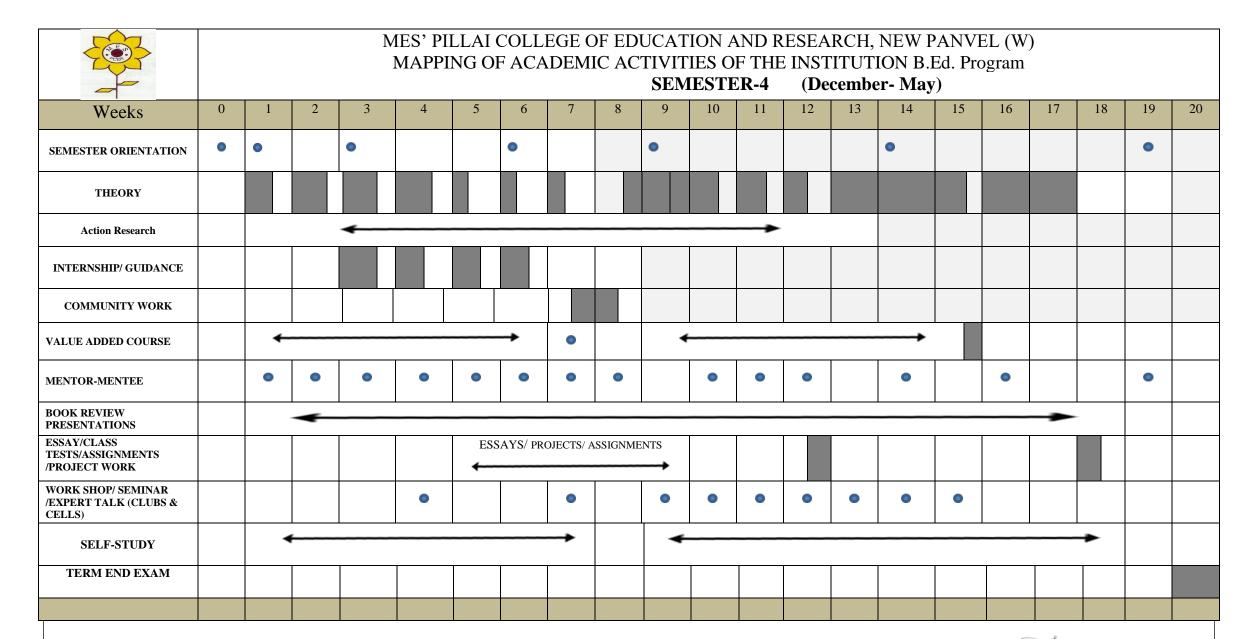
PRINCIPAL

MAHATMA EDUCATION SOCIETY'S

Pillai College of Education & Research

Dr Pillai Teacher Training & Research Centre
Plot No 1, Sector-8, Khanda Colony,

New Panvel-410 206.



- ➤ A week is of six days and a day is of six clock hours.
- > Co-curricular activities conducted throughout the year.
- ➤ Diwali vacation/ Winter break/ annual vacations are not included.

PRINCIPAL
MAHATMA EDUCATION SOCIETY'S
Pillai College of Education & Research
Dr Pillai Teacher Training & Research Centre
Plot No 1, Sector-8, Khanda Colony,
New Panyel-410 206.